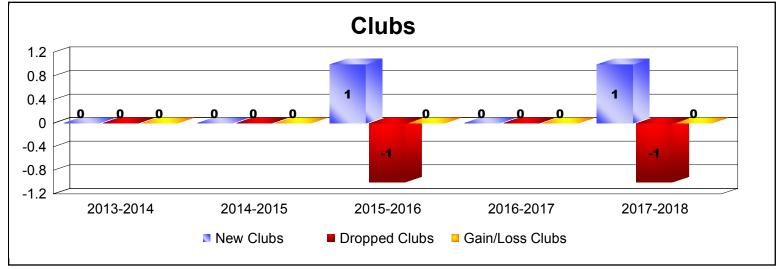
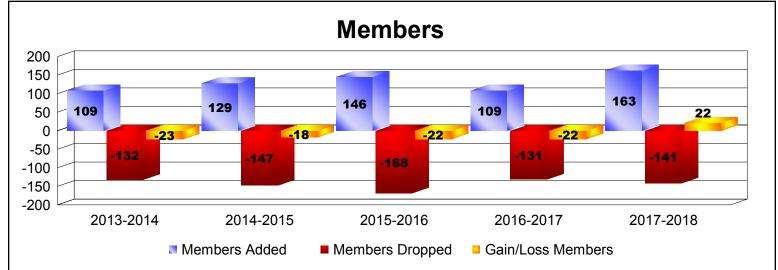
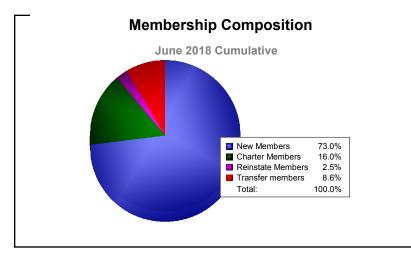
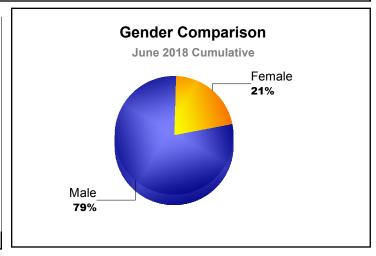
District 103CW As of June 2018 Cumulative

Year	New Clubs	Dropped Clubs	Gain/ Loss Clubs	New Members	Charter Members	Reinstate Members	Transfer Members	Total Member Added	Total Members Dropped	Gain/ Loss Members
2013-2014	0	0	0	93	0	2	14	109	-132	-23
2014-2015	0	0	0	108	0	1	20	129	-147	-18
2015-2016	1	-1	0	111	20	3	12	146	-168	-22
2016-2017	0	0	0	96	0	4	9	109	-131	-22
2017-2018	1	-1	0	119	26	4	14	163	-141	22
Average	0	0	0	105	9	3	14	131	-144	-13









MBR0065 Page 1 of 1 8/27/2018 9:22:10AM